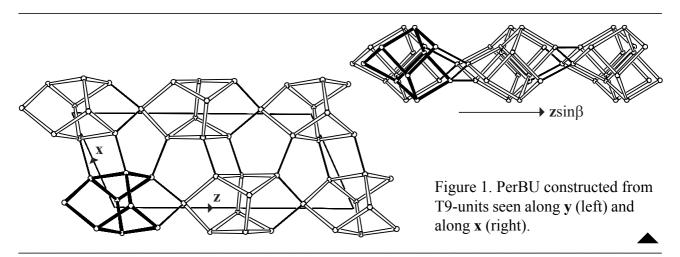


1. Periodic Building Unit – 2. Connection mode – 3. Projections of the unit cell content 4. Channels and/or cages – 5. Supplementary information

1. Periodic Building Unit:

HEU and **RRO** can be built using T9-units: a double 4-ring (D4R) with an additional bridging T atom (the 4-4=1 unit; bold in Figure 1). D4Rs, related by a rotation of 180° about an axis parallel to **y** and passing through the bridging T atom (or by mirroring the D4R in the plane of the paper), are connected into chains parallel to **z**. Neighboring chains, related by pure translations along **x** are connected through (fused) 4- and 5-rings into the Periodic Building Unit (PerBU; the **xz** layer).



2. Connection mode:

Neighboring PerBUs can be connected along the PerBU plane normal y in two different ways:

- (1): PerBUs, related by a pure translation along y, are connected through single T-T bonds;
- (2): PerBUs, related by a rotation of 180° about y, are connected through single T-T bonds. In both connection modes 8- and 10-rings are formed (see Figure 2).

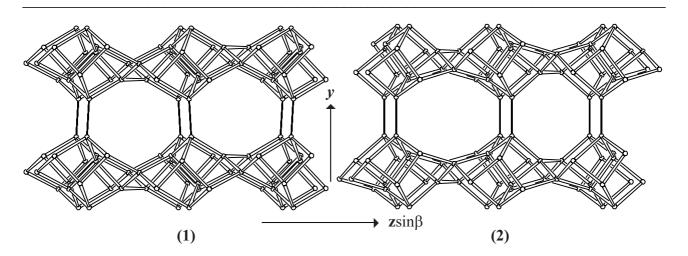
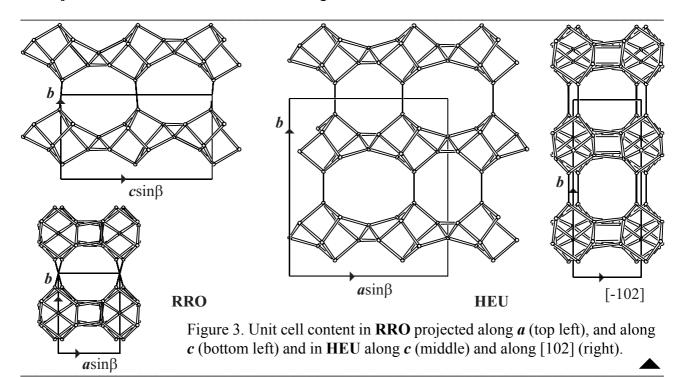


Figure 2. Connection mode (1) in **RRO** and connection mode (2) in **HEU** viewed along x.

3. Projections of the unit cell content: See Figure 3.



4. Channels and/or cages:

In **HEU**, 8- and 10-ring channels parallel to a and 8-ring channels parallel to c form a two-dimensional channel system with two types of intersections that are interconnected through common 8-rings. The intersections are depicted in Figure 4. The fusion of intersections is shown in Fig. 5.

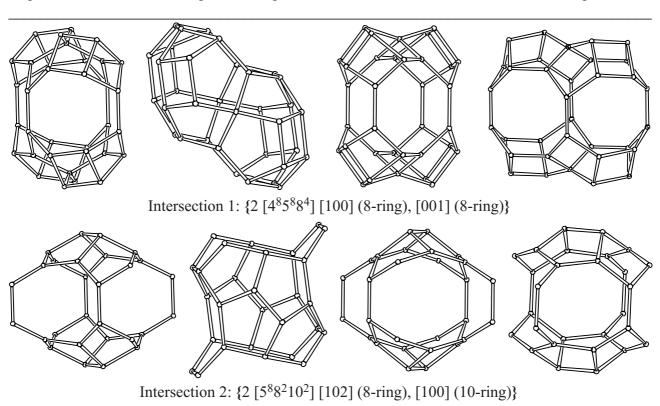


Figure 4. (a): Intersections of channels in **HEU**, with **pore descriptors**, viewed (from left to right) along **a**, **b**, **c** and [102]. [Figure 4 is continued on next page]

(a)

In **RRO**, 10-ring channels are parallel to a, and 8-ring channels are parallel to c. The intersecting two-dimensional channel system has one type of intersection shown in Figure 4(b). Figure 5 illustrates the fusion of intersections.

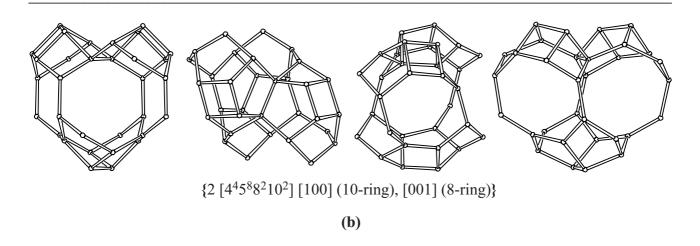


Figure 4 [Cont'd]. (b): Intersection of channels in **RRO**, viewed (from left to right) along *a*, *b*, *c* and [201].

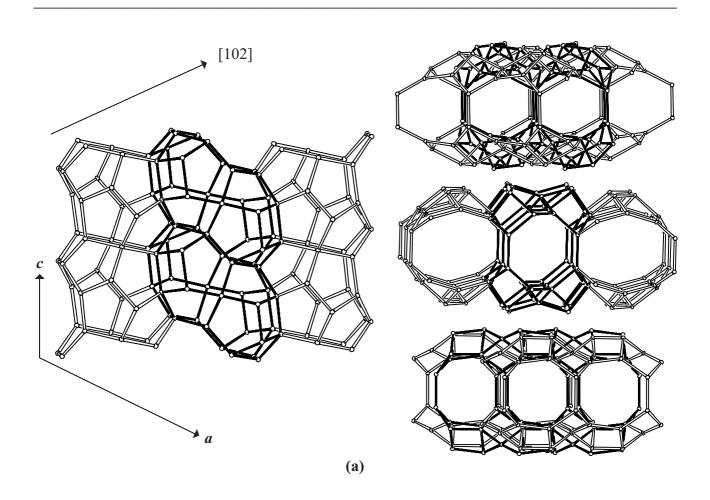


Figure 5. (a): Fused channel intersections in **HEU** viewed along b (left), and (from top right to bottom right) along a, c and [102]. [Figure 5 is continued on next page]

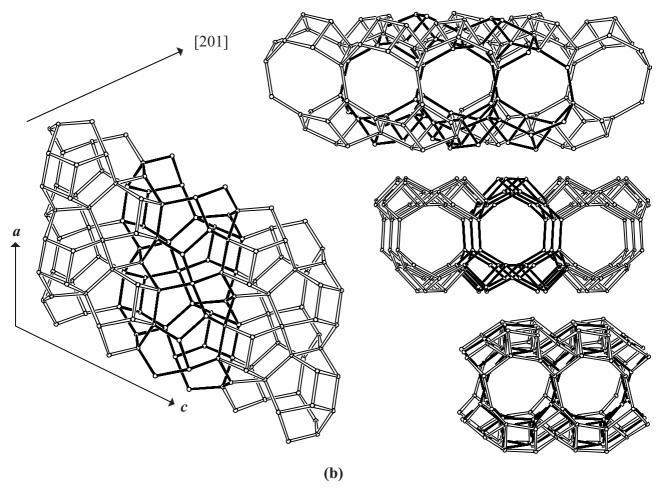


Figure 5 [Cont'd]. (b): Fused channel intersections in **RRO** viewed along b (left) and (from top right to bottom right) along [201], a and c.

5. Supplementary information:

Other framework types containing (modified) double 4-rings (D4Rs)

Double 4-rings (D4Rs) can be connected in several other ways. In some cases the 4-rings of the D4Rs are not 4-fold connected and/or additional T atoms are needed to build the framework. In the **INTRO** pages links are given to a detailed description of a sub-set of framework types that contain (modified) D4Rs (choose: **Double 4-rings**). There is also a link provided to a summary of the PerBUs used in the building schemes of these framework types (choose: **Appendix**; **Figure 5**).